
Animation Development: From Pitch to Production - The Ultimate Guide

In the realm of entertainment, animation has emerged as a captivating force that enthralls audiences of all ages. From blockbuster movies to beloved television shows, animated creations have the power to transport us to fantastical worlds, evoke laughter, and inspire profound emotions. Behind these captivating stories lies a meticulous process known as animation development, a journey that transforms an idea into a fully realized animated production.

Embarking on the adventure of animation development requires a multifaceted blend of creativity, technical expertise, and strategic planning. This guide, "Animation Development: From Pitch to Production," serves as your indispensable companion throughout this creative odyssey. Within these pages, you will uncover the secrets of successful animated storytelling, from crafting a winning pitch that captivates producers to navigating the complexities of production.



Animation Development: From Pitch to Production

by David B. Levy

★ ★ ★ ★ ▲ 4.6 c	out of 5
Language	: English
File size	: 5934 KB
Text-to-Speech	: Enabled
Screen Reader	: Supported
Enhanced typesetting	: Enabled
Word Wise	: Enabled
Print length	: 242 pages



Chapter 1: The Art of Pitching

Crafting a Compelling Story

The foundation of any successful animated project lies in the strength of its story. Your pitch should present a compelling and engaging narrative that captivates the imagination of producers. Start by defining your target audience and understanding their interests. Craft a story that resonates with their emotions, offers a unique perspective, and leaves a lasting impression.



Developing Visual Concepts

In addition to a compelling narrative, your pitch should showcase the visual style of your animation. Create character sketches, concept art, and animatics to demonstrate the unique look and feel of your project. Define the color palette, character designs, and overall artistic direction to give producers a clear understanding of the visual experience you intend to create.

Chapter 2: Pre-Production

Storyboarding and Scriptwriting

Once your pitch has been approved, the journey into pre-production begins. Storyboarding is the process of translating your narrative into a visual roadmap, providing a frame-by-frame breakdown of the action. Collaborate with writers to refine the script, ensuring that the dialogue and pacing complement the visual storytelling.

Character and Environment Design

Character and environment design is crucial for creating a believable and immersive animated world. Define the personalities, motivations, and backstories of your characters. Design environments that support the narrative and enhance the overall visual appeal of the production.

Chapter 3: Production

Animation

With the pre-production groundwork laid, the art of animation takes center stage. Choose animation techniques that suit your stylistic vision and narrative goals. From hand-drawn to CGI, each technique offers unique

advantages and challenges. Assemble a skilled team of animators to bring your characters and environments to life.

Lighting and Effects

Lighting and effects play a transformative role in the emotional impact of your animation. Use lighting to create mood, atmosphere, and depth. Incorporate visual effects to enhance the realism or fantasy elements of your story.

Chapter 4: Post-Production

Editing and Sound Design


Post-production is the final stage of the animation development process, where the pieces come together to form a cohesive whole. Editing involves assembling the animated scenes, refining the pacing, and adding transitions. Sound design is essential for creating a fully immersive experience, enhancing the emotions and atmosphere of your production.

Distribution and Marketing

Once your animation is complete, it's time to share it with the world. Distribution strategies vary depending on your goals and budget. Explore theatrical releases, streaming platforms, and home entertainment options. Craft a compelling marketing campaign that captures the essence of your animation and reaches your target audience.

Animation development is a complex and rewarding journey that requires a blend of creativity, technical expertise, and strategic planning. "Animation Development: From Pitch to Production" has provided you with the essential knowledge and tools to navigate this creative odyssey successfully. Remember, the most captivating animated productions are born from a passion for storytelling and a commitment to excellence. Embrace the challenges, dare to dream big, and let your imagination soar.

As you embark on your animation development journey, may this guide serve as your constant companion, empowering you to create animated masterpieces that entertain, inspire, and leave an enduring mark on the world.




Animation Development: From Pitch to Production

by David B. Levy

★★★★★ 4.6 0	out of 5
Language	: English
File size	: 5934 KB
Text-to-Speech	: Enabled
Screen Reader	: Supported
Enhanced typesetting	: Enabled
Word Wise	: Enabled
Print length	: 242 pages

DOWNLOAD E-BOOK 🔀



Faith Lies and the War on Terror: Exposing the Truth Behind the World's Conflicts

In the aftermath of the 9/11 attacks, the world was thrust into a new era of conflict—the War on Terror. This global campaign, ostensibly waged against...



Mad About the Trump Era: Mad Magazine 2024

The Trump presidency has been a wild ride, and Mad Magazine has been there to document it all with its signature blend of satire and humor. Mad...