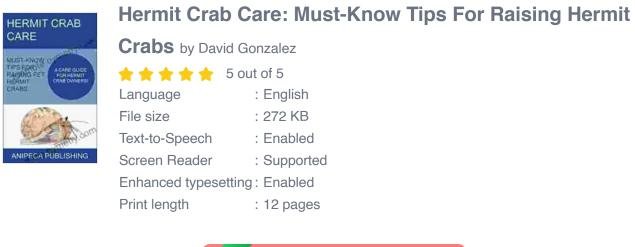
Must-Know Tips for Raising Hermit Crabs

Hermit crabs are fascinating creatures that make great pets. They are relatively low-maintenance and can be enjoyed by people of all ages. However, hermit crabs do require specific care to thrive in captivity. This article will provide you with essential tips for raising hermit crabs, including choosing the right habitat, providing a healthy diet, and maintaining proper water quality.



download e-book 📆

Choosing the Right Habitat

The first step in raising hermit crabs is choosing the right habitat. Hermit crabs need a habitat that is large enough to accommodate their size and that provides them with plenty of space to move around. The habitat should also have a variety of hiding places, as hermit crabs are shy creatures that need to feel safe and secure. Finally, the habitat should be well-ventilated to prevent the buildup of ammonia and other harmful gases. There are a variety of different types of hermit crab habitats available on the market. You can choose a plastic or glass aquarium, a terrarium, or even a converted fish tank. The size of the habitat will depend on the number of hermit crabs you plan to keep. A good rule of thumb is to provide at least 5 gallons of space per crab.

Providing a Healthy Diet

Hermit crabs are omnivores and will eat a variety of different foods. In the wild, they eat fruits, vegetables, plants, and small animals. In captivity, you can feed your hermit crabs a diet of commercial hermit crab food, fresh fruits and vegetables, and cooked meats. It is important to provide your hermit crabs with a variety of foods to ensure that they are getting all of the nutrients they need.

Some of the best foods to feed your hermit crabs include:

- Fruits: apples, bananas, berries, grapes, melons, oranges, and pears
- Vegetables: carrots, celery, corn, green beans, peas, and spinach
- Plants: alfalfa sprouts, dandelion greens, and watercress
- Cooked meats: chicken, fish, and shrimp
- Commercial hermit crab food: this food is specifically designed to meet the nutritional needs of hermit crabs

Maintaining Proper Water Quality

Hermit crabs need access to both fresh and saltwater. The saltwater is used for drinking and bathing, while the freshwater is used for molting. It is

important to maintain proper water quality to prevent the buildup of harmful bacteria and parasites.

You should change the saltwater in your hermit crab's habitat every week. You can use a commercial saltwater mix or you can make your own by mixing 1 cup of sea salt with 1 gallon of distilled water. The freshwater should be changed every day. You can use tap water, but it is important to dechlorinate it first.

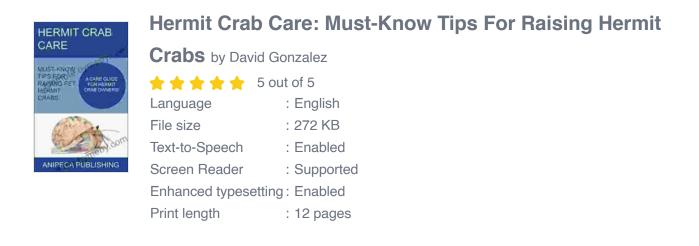
Other Care Tips

In addition to the above tips, there are a few other things you can do to ensure that your hermit crabs are healthy and happy.

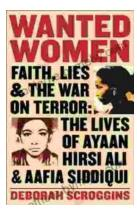
- Provide your hermit crabs with a variety of shells to choose from.
 Hermit crabs need to change shells as they grow, so it is important to provide them with a variety of sizes and shapes to choose from.
- Keep the temperature and humidity in your hermit crab's habitat at the appropriate levels. Hermit crabs need a warm and humid environment to thrive. The ideal temperature range is between 75 and 85 degrees Fahrenheit, and the ideal humidity range is between 70 and 80%.
- Handle your hermit crabs with care. Hermit crabs are fragile creatures and can be easily injured if they are handled improperly. Always handle them with two hands and support their entire body.
- Watch for signs of illness. Hermit crabs are susceptible to a variety of diseases, including shell rot, respiratory infections, and parasites. If you notice any signs of illness, such as lethargy, loss of appetite, or discharge from the shell, you should take your hermit crab to a veterinarian immediately.

Raising hermit crabs can be a rewarding experience. By following the tips in this article, you can ensure that your hermit crabs are healthy and happy for many years to come.

Alt attribute for image: A hermit crab in its shell, with a variety of other shells nearby.







Faith Lies and the War on Terror: Exposing the Truth Behind the World's Conflicts

In the aftermath of the 9/11 attacks, the world was thrust into a new era of conflict—the War on Terror. This global campaign, ostensibly waged against...



Mad About the Trump Era: Mad Magazine 2024

The Trump presidency has been a wild ride, and Mad Magazine has been there to document it all with its signature blend of satire and humor. Mad...